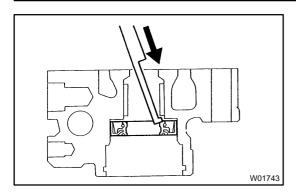
SR1BY-02



# REPLACEMENT

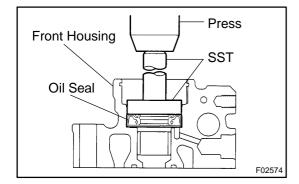
#### NOTICE:

When using a vise, do not overtighten it.

- 1. IF NECESSARY, REPLACE OIL SEAL
- (a) Using SST, tap out the oil seal from the front housing. SST 09631-10030

## NOTICE:

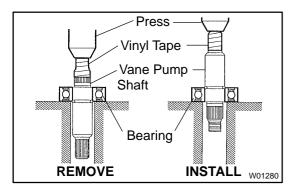
Be careful not to damage the bushing of the front housing.



- (b) Coat a new oil seal lip with power steering fluid.
- (c) Using SST, press in the oil seal. SST 09950-60010 (09951-00330), 09950-70010 (09951-07100)

## NOTICE:

Make sure that the oil seal is installed facing in the correct direction.



# 2. IF NECESSARY, REPLACE BEARING

- (a) Press out the bearing from the vane pump shaft.
- (b) Using snap ring expander, replace the snap ring with new one.

#### NOTICE:

Be careful not to damage the shaft.

- (c) Coat a new bearing with power steering fluid.
- (d) Press in the bearing to the shaft.

2005 LEXUS IS300 (RM1140U)

Author: Date: 1892